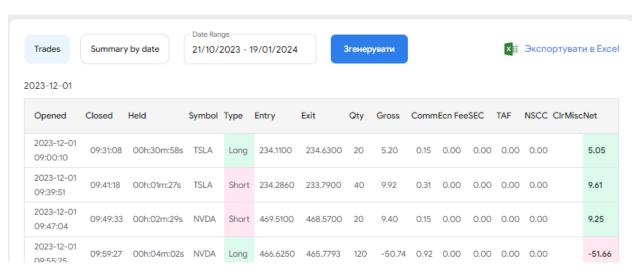
Trades

In the Trades tab, you can check the statistics on trades by day or for a certain period of time.

To select the date or period for which you want to receive trading statistics, you should choose the appropriate dates in the "Date Range" window.

After selecting the period, click "Generate" to get the statistics.

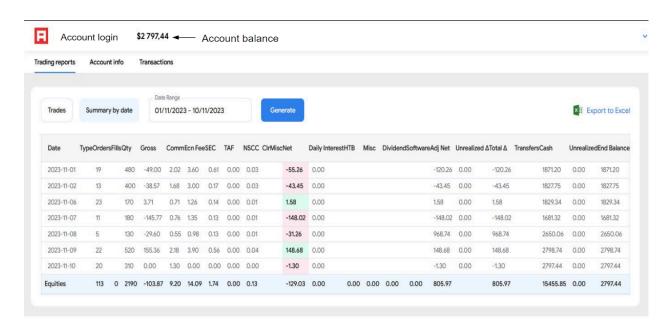


- 1. Opened the date and time when a position was opened.
- 2. Closed time of closing a position (hour, minute, second).
- 3. Held time of position holding.
- Symbol ticker (stock symbol name).
- 5. Type direction of trade.
- 6. Entry the average opening price of a position.
- 7. Exit the average closing price of a position.
- 8. Qty volume traded.
- 9. Gross trading result excluding commissions.
- 10. Comm broker's commission for the traded volume.
- 11. ECN Fee, SEC, TAF, NSCC commissions of the American regulators.
- 12. Clr clearing commission.
- 13. Misc additional fees.
- 14. Net trading result including all fees.

* If you see any inaccuracies in the data, please contact the Technical Support	
Manager.	

Summary by date for Alpha/RT

The Summary by date tab displays trading statistics and charges for each trading day, as well as the balance at the end of each trading day.



- 1. Date date.
- 2. Type type of stock.
- Orders Fills the number of executed orders for a particular trading day.
- 4. Qty the number of shares traded per day.
- 5. Gross the trading result for the day without taking into account commissions.
- 6. Comm broker's commission, which is calculated depending on Qty.
- 7. ECN Fee, SEC, TAF, NSCC commissions of the American regulators.
- 8. Clr clearing commission.
- Misc additional fees.
- 10. Net trading result for the day including commissions.

Net = Gross - Com - ECN fee, SEC, TAF, NSCC

- 11. Daily Interest commission for overnight Long positions.
- 12. HTB costs for locate and overnight short positions. In RT/Alpha platforms, the locate fee is charged directly from the trading account instantly when purchasing

locates and is taken into account in the AdjNet column. For RT/Alpha platforms, this column is always empty!

- 13. Misc additional charges.
- 14. Dividend dividend crediting. For RT/Alpha platforms, this data is taken into account in the AdjNet column. For RT/Alpha platforms, this column is always empty!
- 15. Software platform fee. For RT/Alpha platforms, this data is taken into account in AdjNet. For RT/Alpha platforms, this column is always empty!
- 16. AdjNet = Net + Adj fees + all trading transactions.

These are all trading transactions: deposits or compensations, withdrawals (withdrawals, payout, etc.), platform fees.

For RT/Alpha platforms, a statement of this data can be obtained upon request from Technical Support.

- 17. Unrealized Δ = current day Unrealized Unrealized previous day
- 18. Total Δ = Adj Net + Unrealized Δ
- 19. Transfer this column is always empty for all trading platforms.
- 20. Cash for the current day = cash for the previous day + Adj Net for the current day. (First Day Cash = Adj Net of the first day.Second Day Cash = First Day Cash + Adj Net of the current day, and so on)
 - ., ...

21. Unrealized - P/L at the end of the current trading day.

22. End Balance - account balance at the end of the trading day.

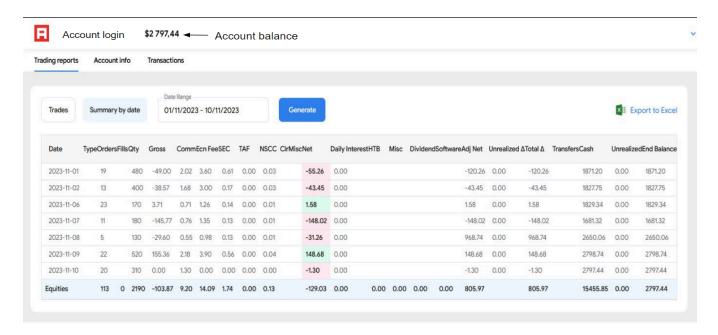
End Balance = Cash + Unrealized

* Trading statistics in the Personal Cabinet are displayed only for real accounts.

- * Statistics for demo RT/Alpha accounts can be received by e-mail upon request to the Technical Support.
- * Please note that the data in the Summary by date can be checked only for the previous trading days. The data for the current trading day is not taken into account as P/L changes during the day.

Summary by date for Pro platforms (Sterling Trader Pro / Takion)

The Summary by date tab displays trading statistics and charges for each trading day, as well as the balance at the end of each trading day.



- 1. Date date.
- 2. Type type of stock.
- 3. Orders Fills the number of executed orders for a particular trading day.
- 4. Qty the number of shares traded per day.
- 5. Gross the trading result for the day without taking into account commissions.
- 6. Comm broker's commission, which is calculated depending on Qty.
- 7. ECN Fee, SEC, TAF, NSCC commissions of the American regulators.
- 8. Clr clearing commission.
- 9. Misc additional fees.
- 10. Net trading result for the day including commissions.
 - Net = Gross Com ECN fee, SEC, TAF, NSCC
- 11. Daily Interest commission for overnight Long positions.
- 12. HTB costs for locates and overnight Short positions. **This column is used only for Pro platforms!**
- 13. Misc additional charges.

- 14. Dividend dividend accrual. This column is used only for Pro platforms!
- 15. Software platform fee. !! This column is used only for Pro platforms !!
- 16. AdjNet = Net + Adj fees
 - Adj fees = Daily Interest + HTB + Misc + Dividends + Software.
 - This is the sum of fees for overnights, locates, dividends, platform fees, quotes, and other additional charges.
- 17. Unrealized Δ = current day Unrealized Unrealized previous day
- 18. Total Δ = Adj Net + Unrealized Δ
- 19. Transfer this column is always empty for all trading platforms.
- 20. Cash for the current day = cash for the previous day + total delta for the current day. (First Day Cash = Adj Net of the first day.
 - Second Day Cash = First Day Cash + Adj Net of the current day, and so on)
- 21. Unrealized P/L at the end of the current trading day on overnight position.
- 22. End Balance = Cash + Unrealized.

^{*} Trading statistics in the Personal Cabinet are displayed only for real accounts.

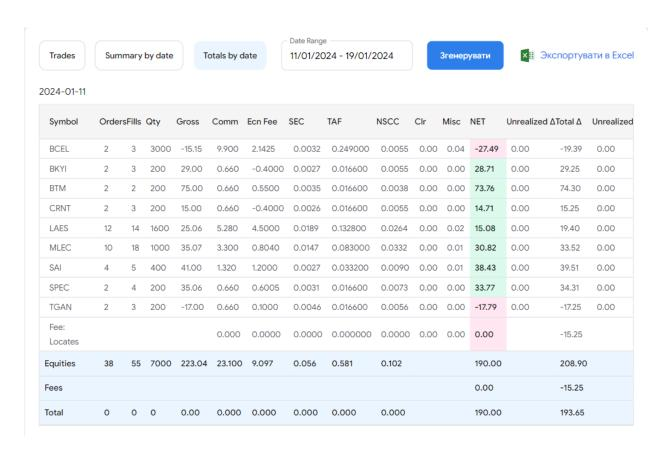
^{**} Please note that the data in the Summary by date can be viewed only for the previous trading days. The data for the current trading day is not taken into account, as P/L changes during the day.

^{***} The Summary by date table for professional platforms displays only trading statistics including deductions for commissions and other additional charges (Adj fees). The trading balance at the beginning of the day is displayed in the My accounts -> your trading account section.

Totals by date

(*only for Sterling Trader Pro, Takion, DAS)

This tab displays statistics on tickers by day or for a certain period of time.



- 1. Symbol ticker (the name of the stock symbol).
- Orders the number of orders that have been executed.
- 3. Fills the number of executions.

Example: 1 order for 100 shares was sent, and 2 orders were filled, for 90 shares and 10 shares.

- Qty the volume traded.
- Gross trading result excluding commissions.
- Comm broker's commission for the traded volume.

- 7. ECN Fee, SEC, TAF, NSCC commissions of the US regulators.
- 8. Clr clearing commission.
- 9. Misc additional fees.
- 10. Net trading result including all fees.
- 11. Unrealized Δ = current day Unrealized Unrealized previous day
- 12. Total Δ = Adj Net + Unrealized Δ
- 13. Unrealized P/L at the end of the current trading day.
- 14. Equities the total profit or loss.
- 15. Fees total additional commissions (All Adjustment Fees).
- 16. Total total result including All Adjustment Fees (calculated for NET and Total Δ .